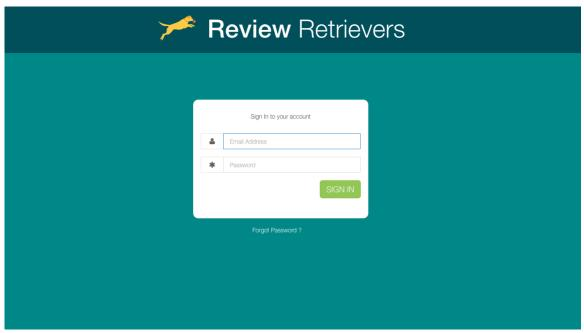
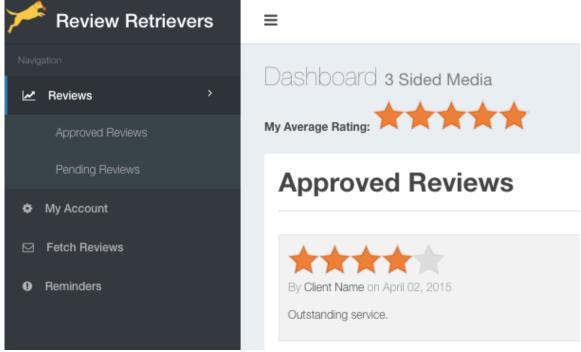
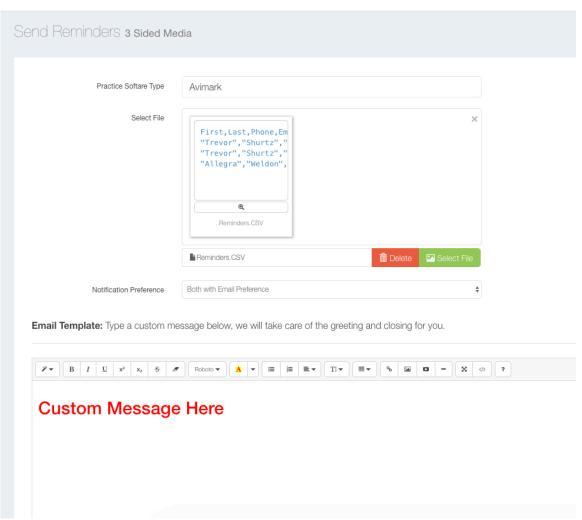
How to Send Client Reminders AVImark



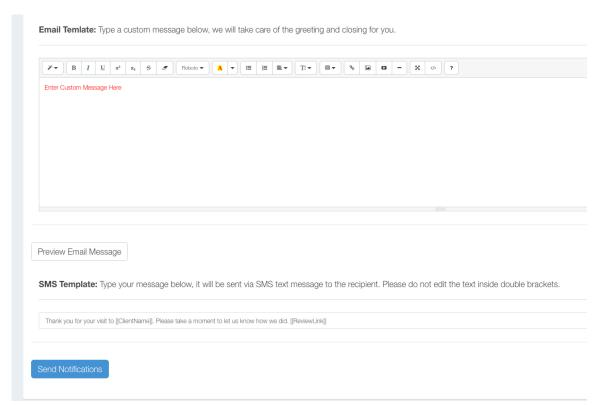
To Send Client Reminders with Review Retrievers go to http://reviews.reviewretrievers.com and login with your email address and password



Click the **Reminders** tab in the sidebar



- 1. Select Avimark in the Practice Software Type drop-down
- 2. Click the Select File button and browse to your CSV file from your recent search
- 3. Select your **Notification Preference**



The **Email Template** and **SMS Template** sections above allow you to customize your messages if you desire.

- Email Template custom message will be placed between the standard message and can be previewed by clicking the Preview Email Message button
- **SMS** message will go out exactly like the **SMS Template** above with your name and custom review link filled in. Keep in mind; an SMS is limited to 160 characters per message including your link.

Only click the **Send Notifications** button once



Once sent successfully, you will be redirected to the page above and see a pop-up message with the # of messages successfully sent.

Thank you for using Review Retrievers!